



# Symplectic biology: Universals in microbial genomes

24 april 2006



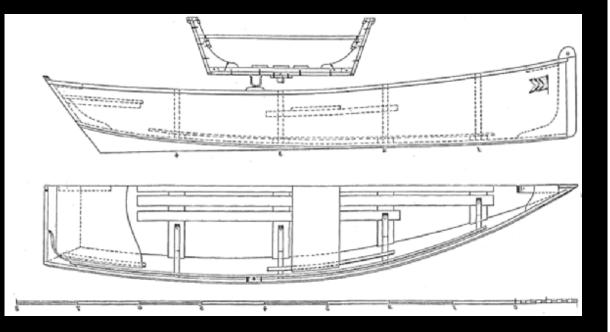
Genetics of Bacterial Genomes http://www.pasteur.fr/recherche/unites/REG/



# Symplectic biology: The Delphic Boat



- Biology is a science of relationships between objects rather than from objects: from συν together, πλεκτειν, to weave
- Proteins are part of complexes, as are parts in an engine
- As for constructing a boat, failing to understand their relationships will result in ultimate failure of synthetic objects



The Delphic Boat: Harvard University

Press, february 2003



Genetics of Bacterial Genomes http://www.pasteur.fr/recherche/unites/REG/



What is Life?



Three processes are needed for Life:

Information transfer (Living Computers?) => the goal of genomics is to decipher the blueprint of the "readonly" memory of the machine

Driving force for a coupling between the genome structure and the structure of the cell:

- Metabolism
- Compartmentalisation

Genetics of Bacterial Genomes http://www.pasteur.fr/recherche/unites/REG/



Two processes are needed for computing:

➡ A read/write machine

A program on a physical support (typically, a tape illustrates the sequential string of symbols that makes up the programme), split (in practice) into two entities:
Programme (providing the goal)
Data (providing the context)

## The machine is distinct from the programme



Genetics of Bacterial Genomes http://www.pasteur.fr/recherche/unites/REG/



Genomics rests on an alphabetic metaphor, that of a text written with a four-letter alphabet, acting as a programme Conjecture: do cells behave as computers?

Genetic engineering Viruses Horizontal gene transfer Cloning animal cells all point to separation between Machine

Data + Programme



Genetics of Bacterial Genomes http://www.pasteur.fr/recherche/unites/REG/



If the machine has not only to behave as a computer but has also to construct the machine itself, one must find an image of the machine somewhere in the machine (John von Neumann)



Genetics of Bacterial Genomes http://www.pasteur.fr/recherche/unites/REG/



# Genome organisation



### Is the gene order random in the chromosomes?

At first sight, consistent with different DNA management processes not much is conserved, and genes transferred from other organisms are distributed throughout genomes

However, groups of genes such as operons or pathogenicity islands tend to cluster in specific places, and they code for proteins with common functions. « Persistent » genes are clustered together

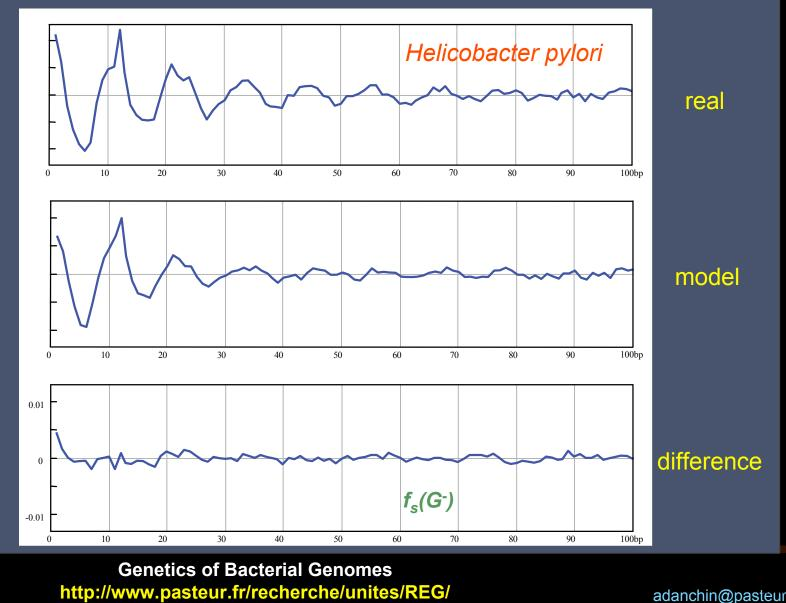
Also, some motifs are ubiquitously present, suggesting general rules constraining genome organisation

E Larsabal, A Danchin Genomes are covered with ubiquitous 11bp periodic patterns, the "class A flexible patterns" BMC Bioinformatics (2005) **6**: 206



#### Genetics of Bacterial Genomes http://www.pasteur.fr/recherche/unites/REG/

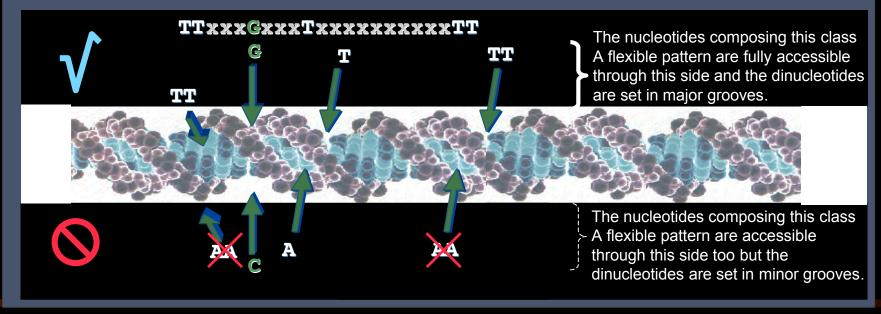
## A universal feature of the program: the period of 10-11.5



## Flexible motifs of type A

1-xAxxxxTxxxxAxxxxTxxxxAxxxx: All kindoms 2-xxxxxxxGxxxxTxxxxCxxxxxTxxxxXXX: Proteobacteria 4-xxxxxxTxxxxAGxxxTTxxxxCxxxxxXX: Archaea

5'-xxx-10xxxxxxxx0xxxxxxx10xxxxxxbp-3'

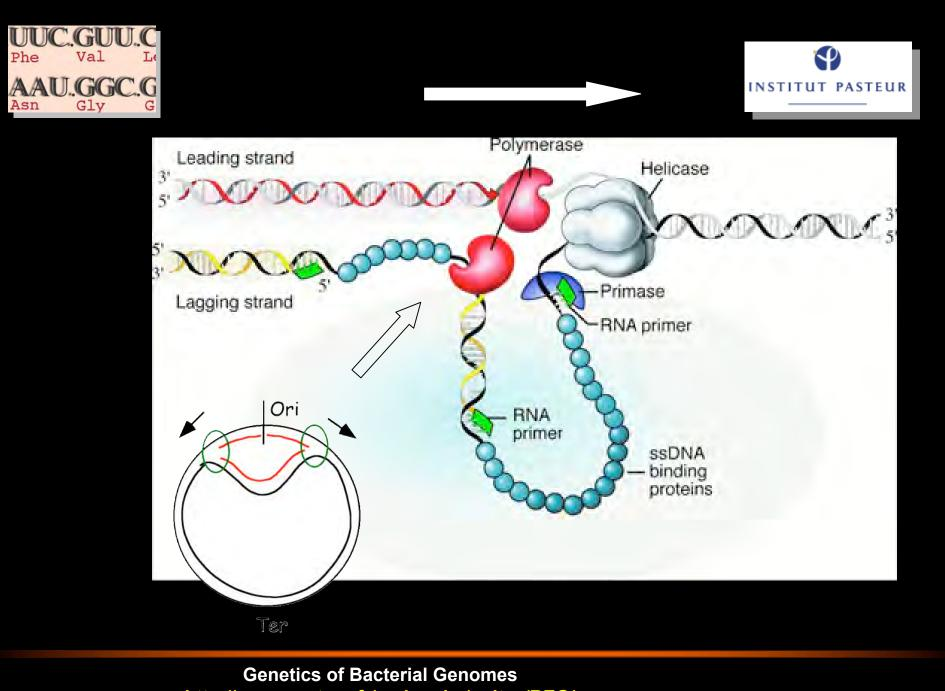


#### Genetics of Bacterial Genomes http://www.pasteur.fr/recherche/unites/REG/

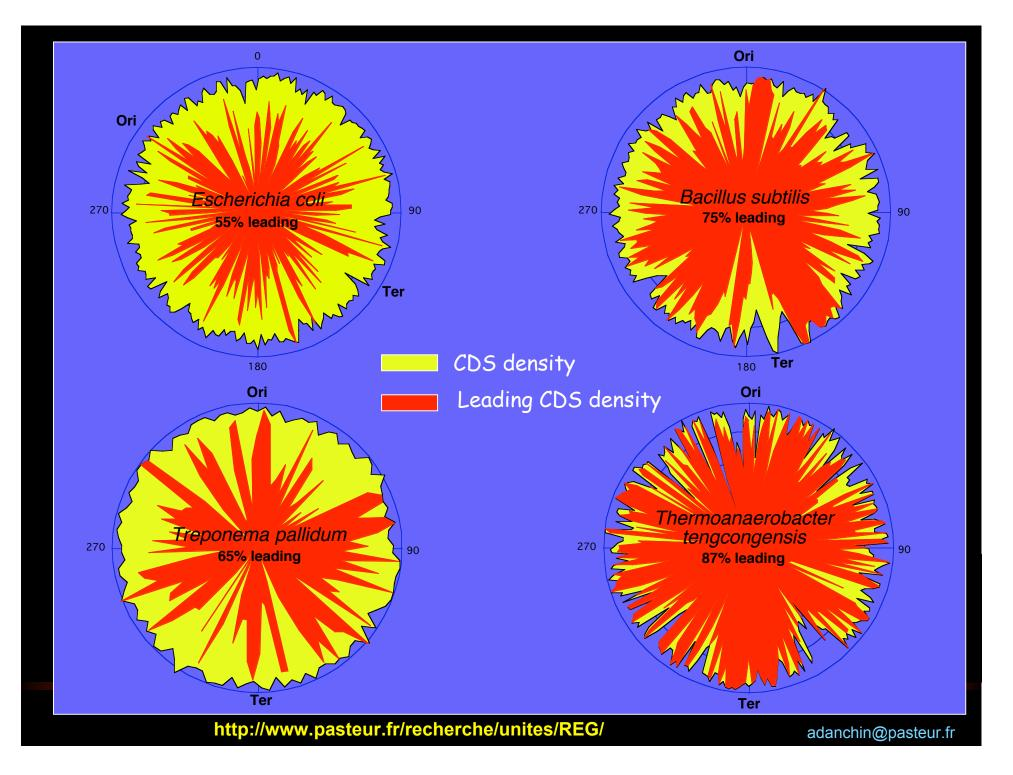


# Is it possible to see whether the position of genes in the chromosome is randomly distributed on the leading and lagging strand?





http://www.pasteur.fr/recherche/unites/REG/

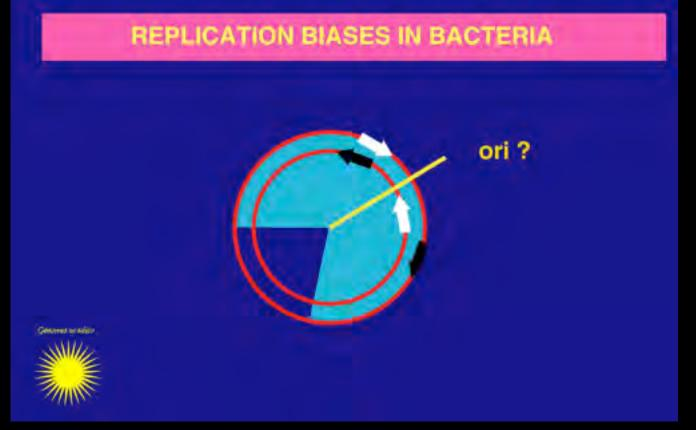




# To lag or to lead...

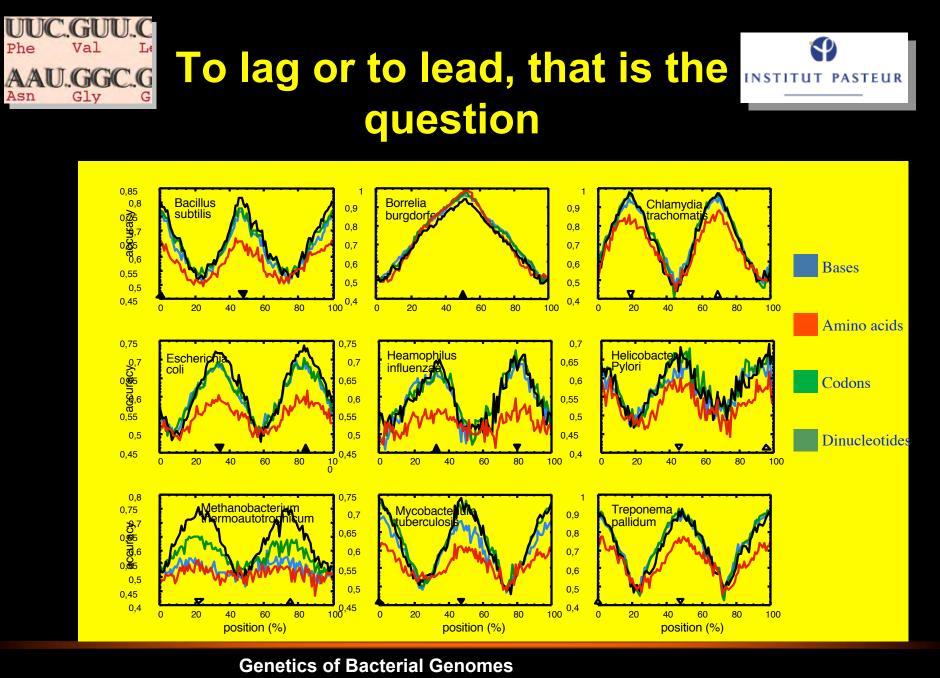


Chosing arbitrarily an origin of replication and a property of the strand (base composition, codon composition, codon usage, amino acid composition of the coded protein...) one can use discriminant analysis to see whether the hypothesis holds.



E. Rocha, A. Danchin & A. Viari Universal replication biases in bacteria. Mol. Microbiol. (1999) 32: 11-16

#### Genetics of Bacterial Genomes http://www.pasteur.fr/recherche/unites/REG/

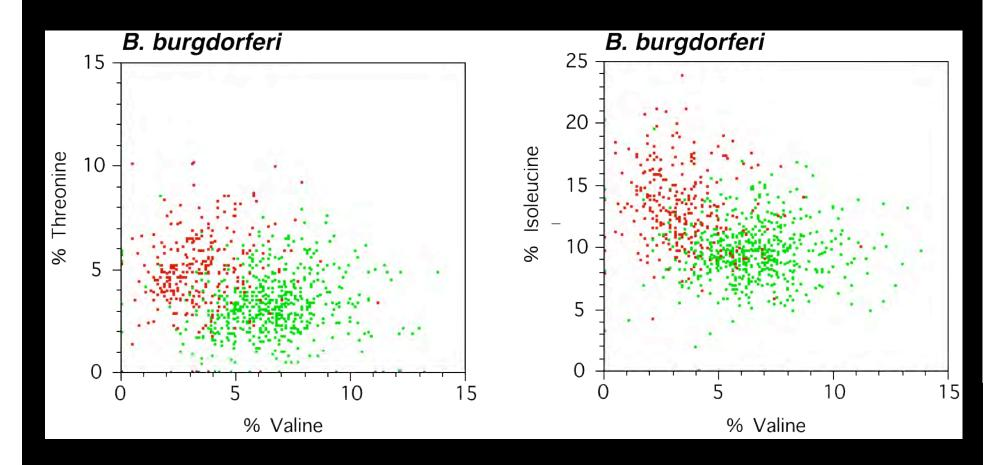


http://www.pasteur.fr/recherche/unites/REG/



# Visible even in proteins...



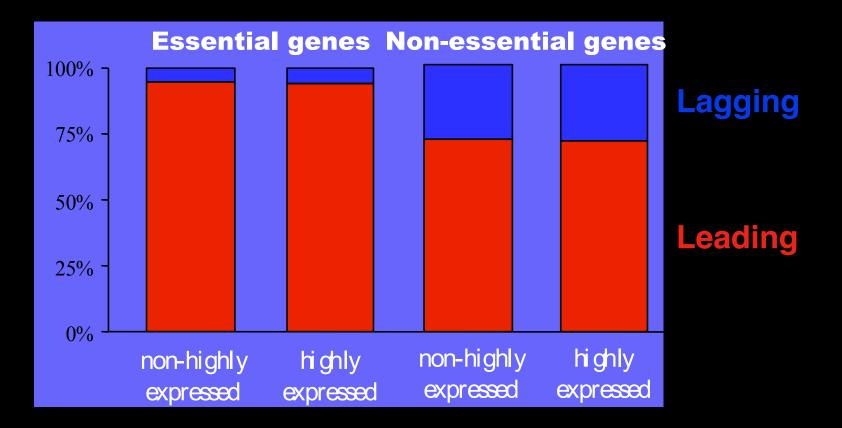


#### Genetics of Bacterial Genomes http://www.pasteur.fr/recherche/unites/REG/



## Essentiality in *B. subtilis*

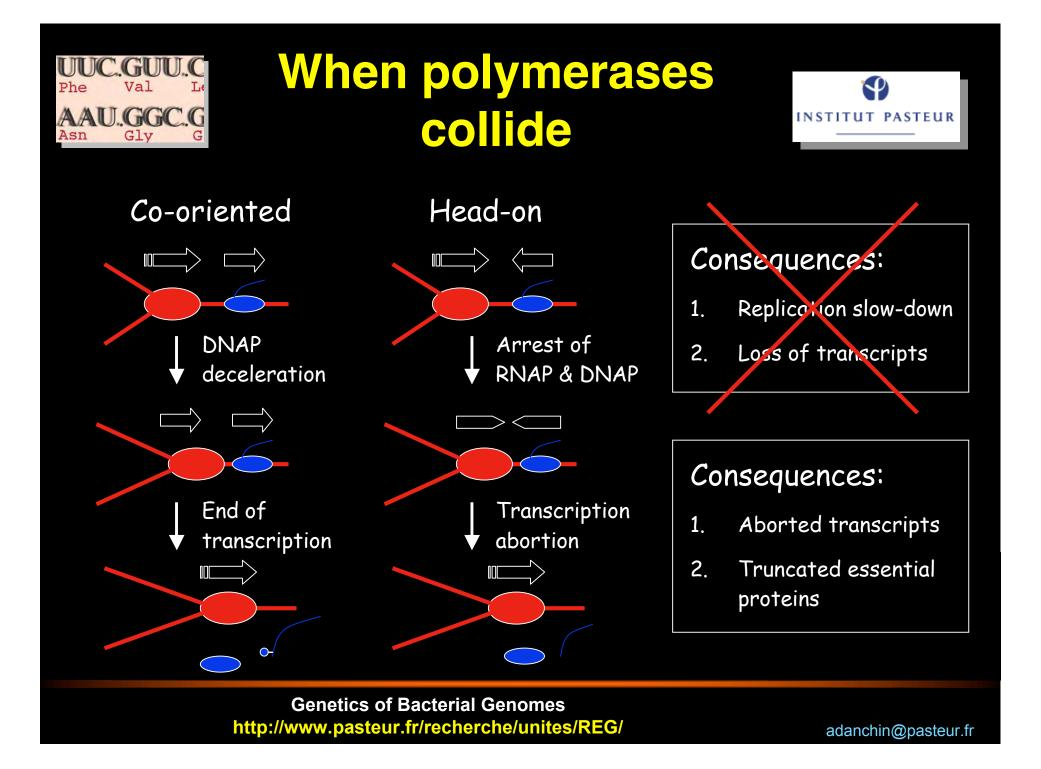




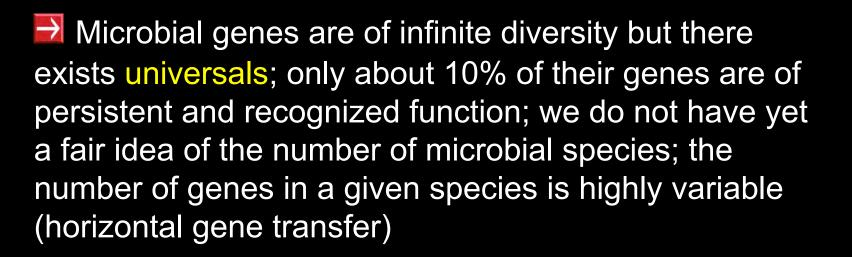
EPC Rocha, A Danchin Essentiality, not expressiveness, drives gene-strand bias in bacteria Nature Genetics (2003) **34**: 377-378



#### Genetics of Bacterial Genomes http://www.pasteur.fr/recherche/unites/REG/



#### UUC.GUU.C Phe Val L AAU.GGC.G Asn Gly G Three examples of the role of the context



Example 1: persistent genes
Example 2: orphan genes and universal amino acids
[Example 3: a new metabolic pathway]
....



Genetics of Bacterial Genomes http://www.pasteur.fr/recherche/unites/REG/

## An extension of essentiality: Gene persistence

UUC.GUU.C

Gly

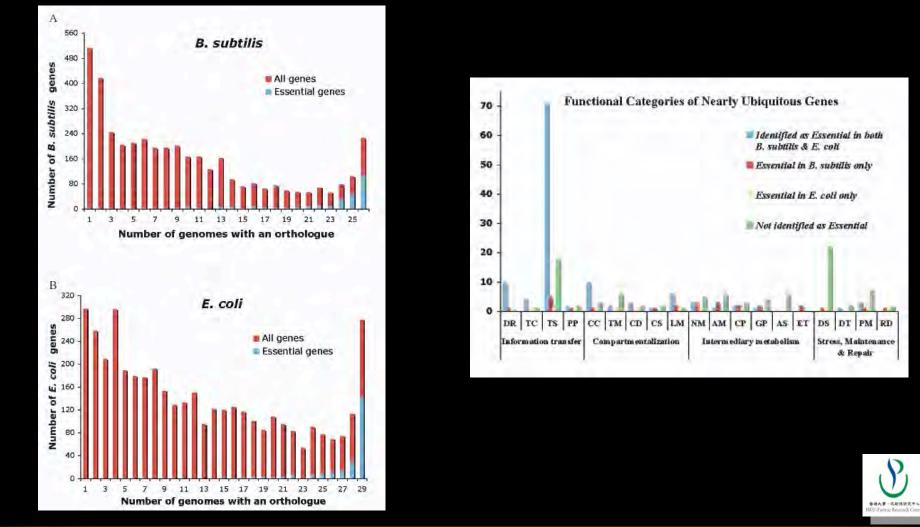
A

Asn

U.GGC.G

G





#### Genetics of Bacterial Genomes http://www.pasteur.fr/recherche/unites/REG/

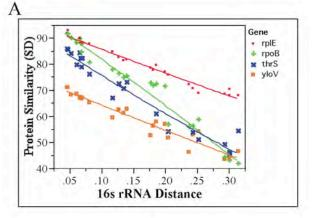


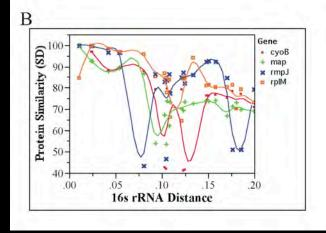
## Gene persistence



Some of the genes missing from the list of persistent genes have diverged considerably. To assess the contribution of this effect we measured for each pair of genomes the correlation between the similarity of orthologous pairs and that of the 16S rRNA. The correlations were high. For example (A), 38% (resp. 48%) of *B. subtilis* (resp. *E. coli*) persistent genes showed a correlation coefficient >0.9 between the sequence similarity of the pair of orthologs and the 16S RNA.

In contrast, some genes (B) evolve in an erratic way. This may be due to horizontal gene transfer, local adaptations leading to faster or slower evolutionary pace, or simply wrong assignments of orthology. The latter can be a significant problem, especially in large protein families. The genes presenting such an erratic pattern are rare in the persistent set.





G Fang, EPC Rocha, A Danchin How essential are non-essential genes? Mol Biol Evol (2005) **22**: 2147-2156

#### Genetics of Bacterial Genomes http://www.pasteur.fr/recherche/unites/REG/

adanchin@pasteur.fr

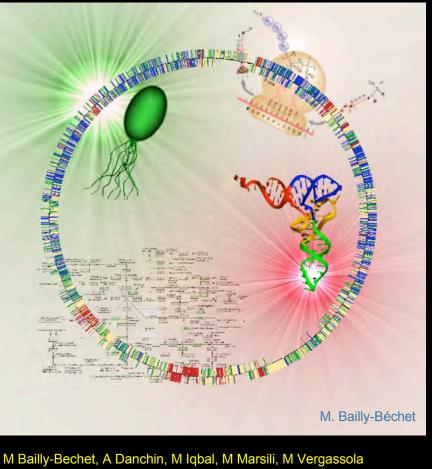
●將大學一匹動情好文件。



## **Genomic islands**



A clustering method based on the analysis of codon usage biases, using an information theory leads to group the genes into homogeneous clusters, which are not distributed randomly in the chromosome. One cluster corresponds to highly expressed genes. Other clusters are linked to specific functions or processes: horizontally transferred genes, motility or intermediary metabolism.



M Bailly-Bechet, A Danchin, M Iqbal, M Marsili, M Vergas Codon usage domains over bacterial chromosomes PLoS Computational Biology (2006) **2**: april 20th



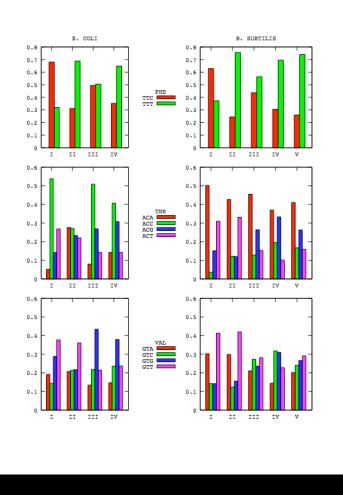




## **Genome islands**



One cluster is related to expression levels. Other groups feature an overrepresentation of genes belonging to different functional groups: horizontally transferred genes, motility and intermediary metabolism. Genes with a similar bias are close on the chromosome and organized in coherent domains, more extended than operons, demonstrating a role of translation in structuring bacterial chromosomes. A sizeable contribution to this effect comes from the dynamic compartimentalization induced by the recycling of tRNAs, leading to gene expression rates dependent on their genomic and expression context



Genetics of Bacterial Genomes http://www.pasteur.fr/recherche/unites/REG/

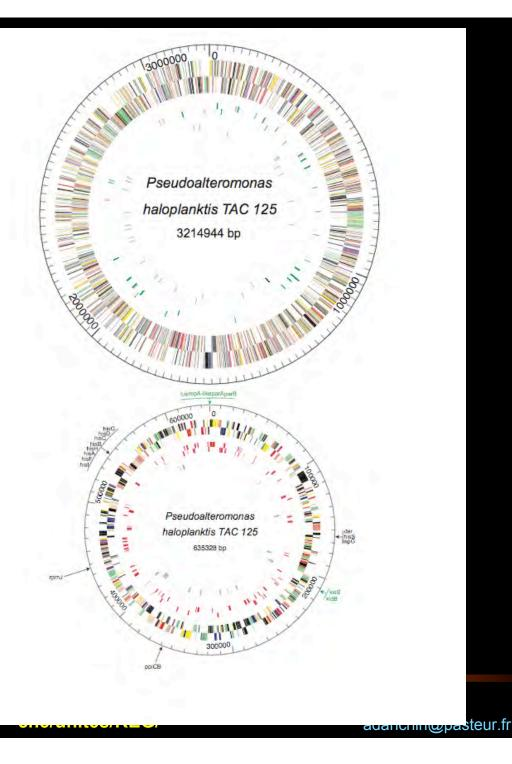
adanchin@pasteur.fr

●#大學·巴斯博林文件·



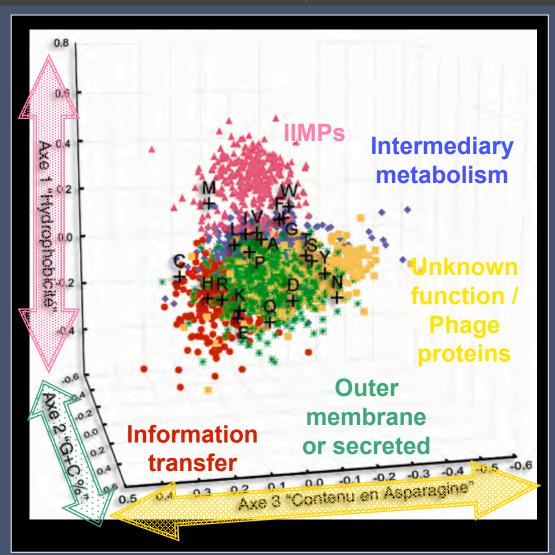
# Genome organization

## P. haloplanktis



### Pseudoalteromonas haloplanktis

#### P. haloplanktis : Correspondence Analysis



http://www.pasteur.fr/recherche/unites/REG/



# Universal biases in amino acid composition



First axis: separates Integral Inner Membrane Proteins (IIMP) from the rest; driven by opposition between charged and large hydrophobic residues

Second axis: separates proteins according to an opposition driven by the G+C content of the *first* codon base

Third axis: separates proteins by their content in aromatic amino acids; enriched in orphan proteins



Genetics of Bacterial Genomes http://www.pasteur.fr/recherche/unites/REG/

## **Temperature-dependent** AAU.GGC.G biases in protein amino acid composition

UNIC GI

Phe

Asn



The general trend of amino acid composition bias is to avoid some aminoacids at higher temperatures (associated to aging processes) Mesophilic bacteria belong to at least two different classes (in a 5-clusters analysis) Biases are always dominated by the IMP clustering

C Médigue, E Krin, G Pascal, V Barbe, A Bernsel, PN Bertin, F Cheung, S Cruveiller, S D'Amico, A Duilio, G Fang, G Feller, C Ho, S Mangenot, G Marino, J Nilsson, E Parrilli, EPC Rocha, Z Rouy, A Sekowska, ML Tutino, D Vallenet, G von Heijne, A Danchin Coping with cold: the genome of the versatile marine Antarctica bacterium Pseudoalteromonas haloplanktis TAC125 Genome Research (2005) 15: 1325-1335



**Genetics of Bacterial Genomes** http://www.pasteur.fr/recherche/unites/REG/

### **Comparative proteomics**

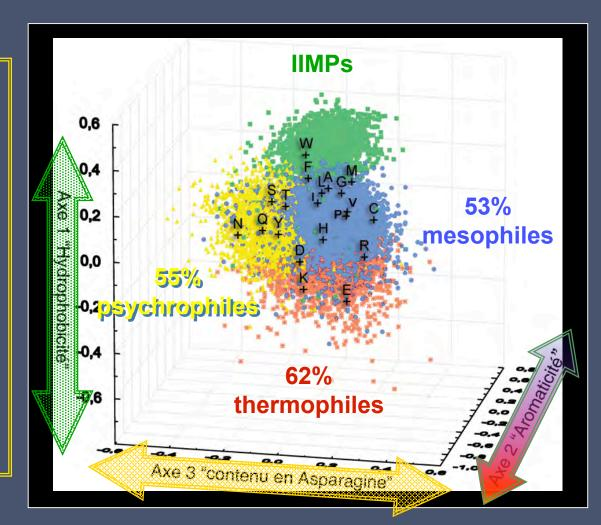
### A specific asparagine bias in psychrophiles

 Motility
⇒ Cell wall, outer
membrane

➡ Transport (TonB), secretion

Adaptation to stress

➡ Metabolism of DNA and RNA

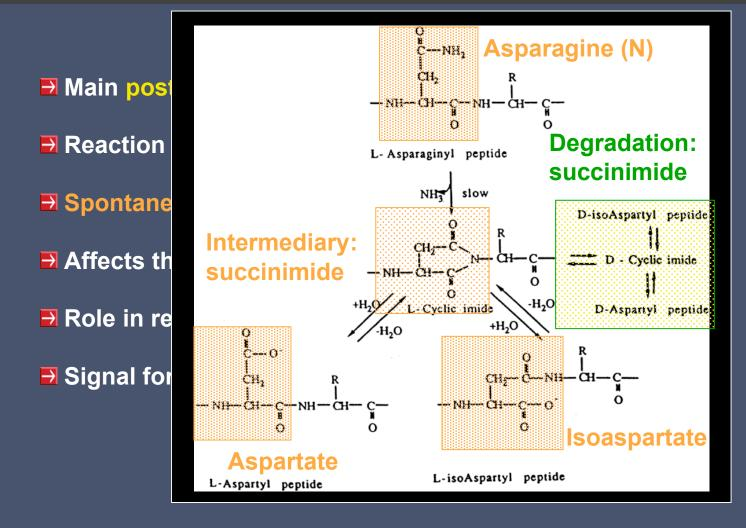


adanchin@pasteur.fr

林大学-民职派林文学会

## Chemistry

Asparagine deamidates: a major contribution to protein aging



http://www.pasteur.fr/recherche/unites/REG/

adanchin@pasteur.fr

8

香港大學一民期情研究中心



# The first discovery of genomics



In 1991, at the EU meeting on genome programs in Elounda, Greece, the presentation of the yeast chromosome III and the first 100 kb of the *Bacillus subtilis* genome revealed that, contrary to expectation (the only cases where this had been observed were phages, for obvious reasons), at least half of the genes uncovered were totally unknown, whether in structure or in function





A remarkable role of aromatic amino acids creates a universal bias. Expressed orphan proteins are enriched in these residues, suggesting that they might participate in a process of gain of function during evolution. We postulate that the majority is made of proteins — gluons — involved in stabilising complexes, thus defining the "self" of the species.

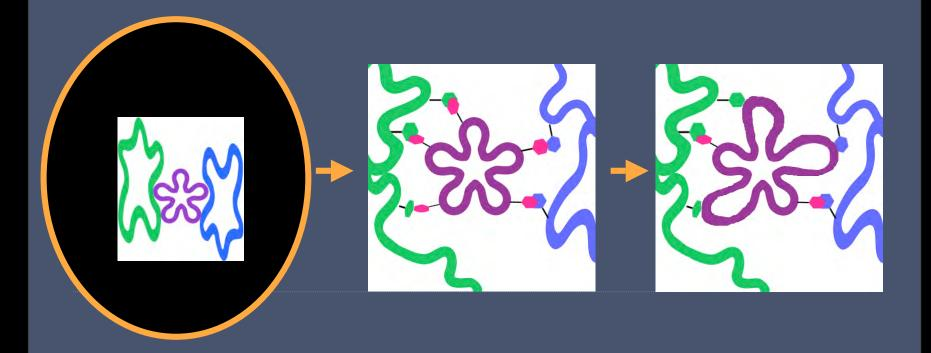
G Pascal, C Médigue, A Danchin Universal biases in protein composition of model prokaryotes Proteins (2005) **60**: 27-35



#### Genetics of Bacterial Genomes http://www.pasteur.fr/recherche/unites/REG/

## Why aromatic amino acids in orphan proteins?

### From Orphans to « Gluons »



Orphan proteins loose their status during evolution Rocha. 2002. Pedulla. 2003

> Genetics of Bacterial Genomes http://www.pasteur.fr/recherche/unites/REG/





# Thank you



Genetics of Bacterial Genomes http://www.pasteur.fr/recherche/unites/REG/